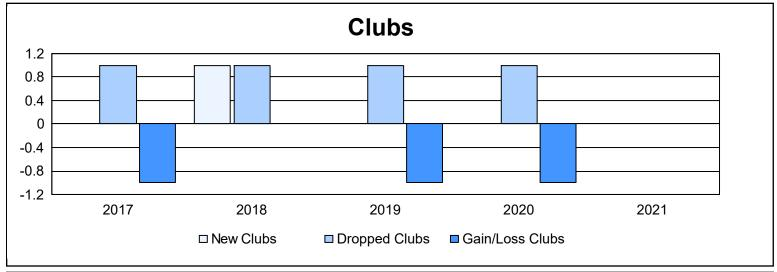
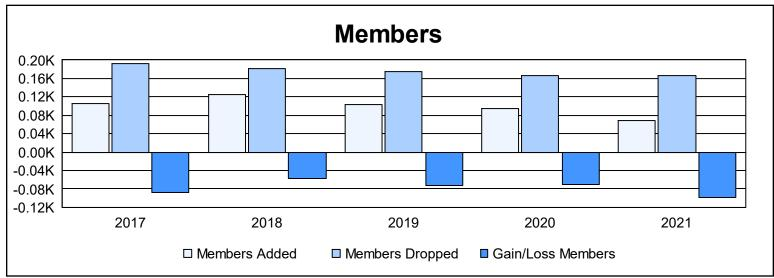
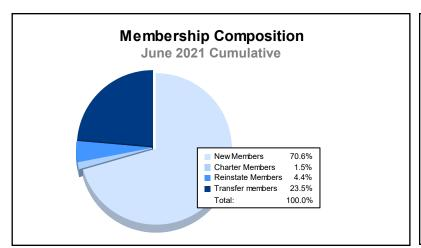
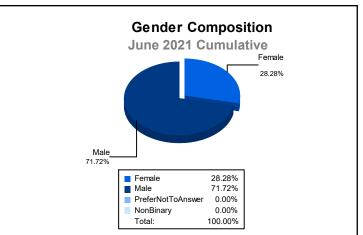
District 105SE As of June 2021 Cumulative

Year	New Clubs	Dropped Clubs	Gain/ Loss Clubs	New Members	Charter Members	Reinstate Members	Transfer Members	Total Member Added	Total Members Dropped	Gain/ Loss Members
2016-2017	0	1	-1	84	1	5	15	105	192	-87
2017-2018	1	1	0	92	21	1	10	124	182	-58
2018-2019	0	1	-1	89	3	4	7	103	176	-73
2019-2020	0	1	-1	82	1	6	6	95	166	-71
2020-2021	0	0	0	48	1	3	16	68	166	-98
Average	0	1	-1	79	5	4	11	99	176	-77









MBR0065 Page 2 of 2 8/17/2021 9:40:38AM